DOAC: future possibili indicazioni

(IMA, stroke criptogenico, TVC, TV viscerali)

Alberto Tosetto

UOS Centro Malattie Emorragiche e Trombotiche Divisione di Ematologia, Ospedale S. Bortolo AULSS 8 "Berica", Vicenza



DOAC: Valve heart disease

- Mechanical heart valves:
 - Dabigatran associated with increased rates of thromboembolic and bleeding complications, as compared with warfarin
- AF after bioprosthetic valve implantation:
 - No RCT, but post-hoc analyses demonstrate possible equivalence to VKA
- TAVI/TAVR procedures:
 - Ongoing studies

Atypical VTE – splanchnic thrombosis

Some possible safety issues

- Mesenteric vein thrombosis may cause impaired drug absorption
- Hepatic function may change over time
- DOAC [] may be locally increased because of low flow (local bleeding)

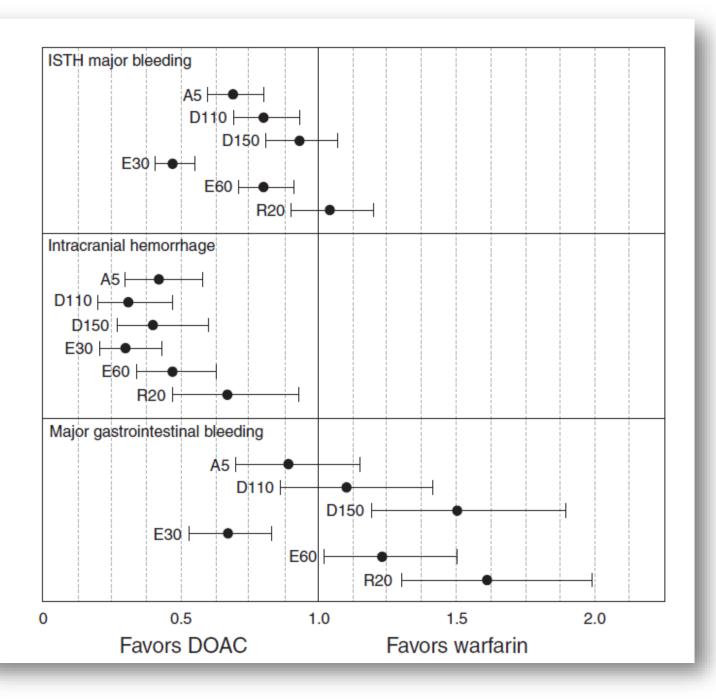
- Screening for varices recommended
- Beta-blocker therapy and endoscopic variceal ligation before starting anticoagulation

Author	Study design	Number of patients (n)	Duration	Agent	Response	Bleeding events
Janczak [19] (2018)	Prospective, non-cirrhotic, Atypical sites	Total N=36 PVT N=16		Rivaroxaban Apixaban	Recurrence rate 7.3 % (n=2) (both had malignancy)	Minor N=1 (3.6%) Major N=2 (7.2%)
Qi [20] (2017)	Case report, cirrhotic, CPT not specified	SMV, splenic vein, N=1	11 weeks	Rivaroxaban	Recanalization	Melena and hematemesis
Nery [21] (2017)	Case report Non-cirrhotic	N=1	>6m	Rivaroxaban 20 mg daily	Complete recanalization L branch, partial recanalization right branch	None
De Gottardi [10] (2016)	Retrospective, Both cirrhotic and non-cirrhotic, Splanchnic	Total,	Non-cirrhotic 13.1 m cirrhotic 9.6 m	Rivaroxaban Apixaban Dabigatran	Not studied	Cirrhosis: Minor, n=7, Major, n=2 Non-cirrh: Minor, n=4 Major, n=1
Hum [9] (2016)	Retrospective, Cirrhotic, CPT A, B & C All indications	Total, N= 27 PVT N=4		Rivaroxaban 15 mg bid +/- 20 mg daily load, Apixaban 5mg bid +/- 10mg bid load, No bridging	Recurrence rate 4% (n=1)	Major N=1 (4%) Minor, N=7
Yang [12] (2016)	Case report, cirrhotic CPT A	N=1	6 m	Rivaroxaban 15 mg bid x 3 wks, then 20 mg/d	Complete recanalization	None
Intagliata [8] (2015)	Retrospective, cirrhotic, CPT A and B	Total N= 20 PVT, N=12	10.6 m	Apixaban Rivaroxaban	Not studied	Major, n=1
Martinez [22] (2014)	Case report, Cirrhotics, CPT A	N=1	6 m	Rivaroxaban 20 mg /d	Complete recanalization	None
Lenz [11] (2014)	Case report, Cirrhotic CPT A	N=1	5 m	Rivaroxaban 10 mg daily	Complete recanalization	None
Pannach [23] (2013)	Case report, Non-cirrhotic	N=1	>4 weeks	Rivaroxaban 20 mg daily	Complete recanalization	None

Gastrointestinal bleeding and DOAC use

Review of clinical trial data and 15 post-market retrospective and prospective studies

J. C. Desai, et al. The American Journal Of Gastroenterology Supplements, 2016



DOAC in cerebral vein thrombosis

Study	Design	Patient number	Treatment	Outcomes
RE-SPECT CVT	RCT	TBA	Dabigatran	TBA October 20th
Rao et al, 2017	Case report	3	Apixaban	Resolution
Hon et al, 2012	Case report	15	Dabigatran	Resolution in 12
Geisbusch, 2014	Case report	7	Rivaroxaban	Minor bleeding in 1 patient
Mendonca, 2015	Case report	15	Dabigatran	Resolution in 12
Mutgi, 2015	Case report	2	Rivaroxaban	Good resolution

Awaiting results of the RE-SPECT CVT RCT comparing Dabigatran vs warfarin

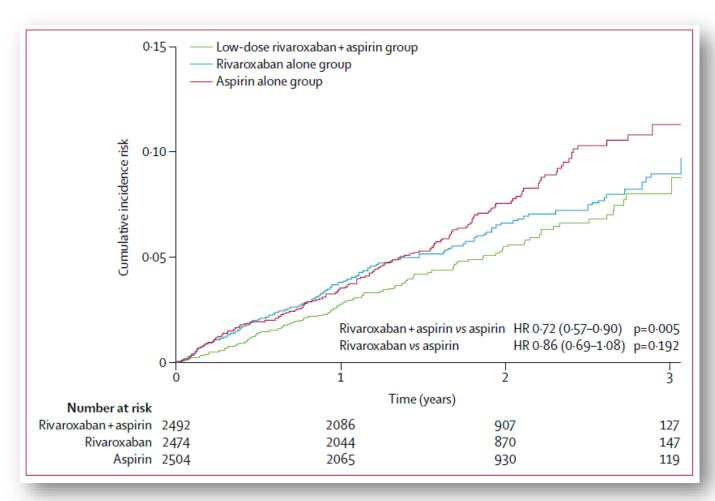
DOAC in patients with arterial disease

- Patients with stable peripheral or carotid artery disease
- Patients with cardiovascular disease
- Patients with embolic stroke of unknown etiology

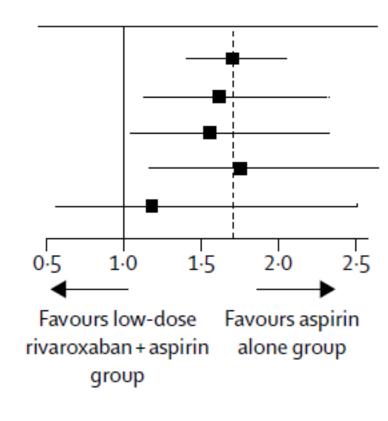
Carotid or peripheral arterial disease

- 7470 patients with peripheral artery disease from 558 centers
- Previous peripheral bypass surgery or angioplasty, limb or foot amputation, intermittent claudication, previous carotid artery revascularization or asymptomatic carotid artery stenosis of at least 50%, or coronary artery disease with an ankle–brachial index of less than 0.90
- Assigned (1:1:1) to receive oral rivaroxaban (2.5 mg twice a day) plus aspirin (100 mg once a day), rivaroxaban twice a day, or to aspirin once a day
- Primary outcome was cardiovascular death, myocardial infarction or stroke (COMPASS trial)

Carotid or peripheral arterial disease: efficacy



Carotid or peripheral arterial disease: safety



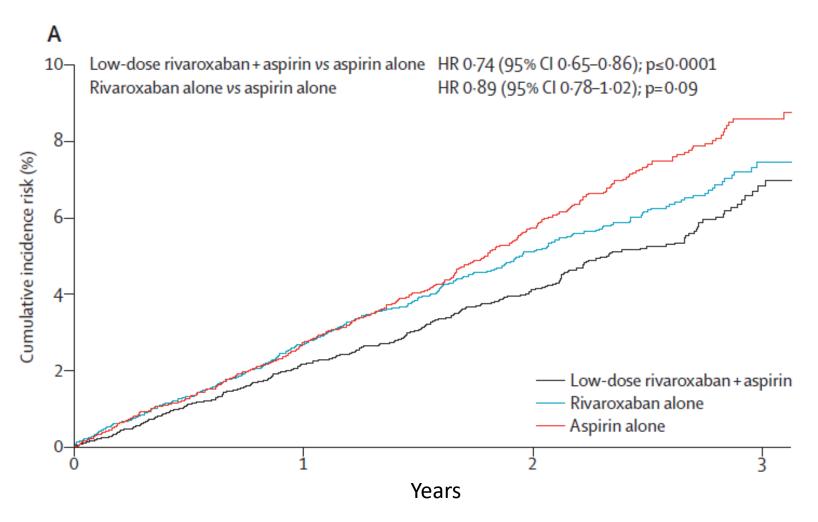
Overall COMPASS

Overall peripheral artery disease
Symptomatic peripheral artery disease
Peripheral artery disease lower extremities
Carotid artery disease

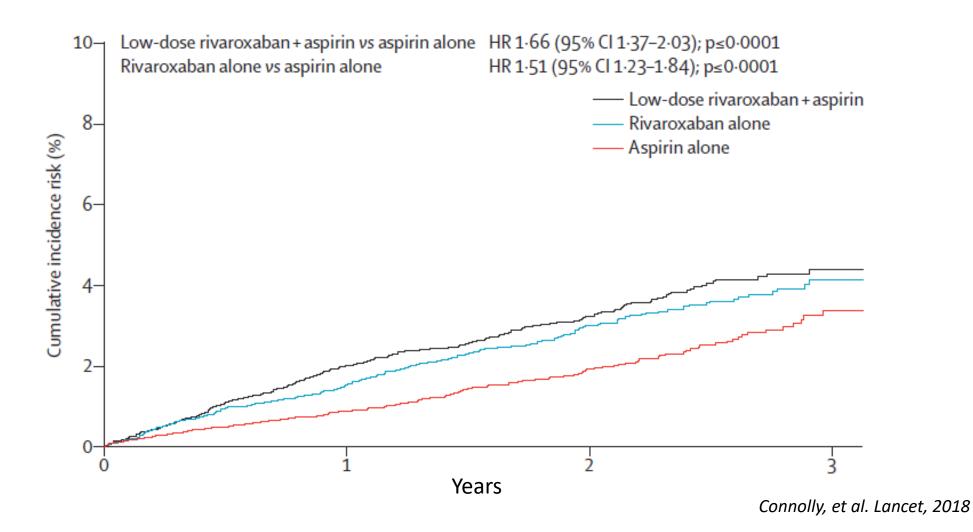
Cardiovascular disease

- 24 824 patients with stable coronary artery disease from 558 centers
- Previous MI, multi-vessel coronary artery disease, stable or unstable angina, previous multi-vessel percutaneous coronary intervention, or previous multi-vessel BP surgery
- Assigned (1:1:1) to receive oral rivaroxaban (2.5 mg twice a day) plus aspirin (100 mg once a day), rivaroxaban twice a day, or to aspirin once a day
- Primary outcome was cardiovascular death, myocardial infarction or stroke (COMPASS trial)

Cardiovascular disease: efficacy



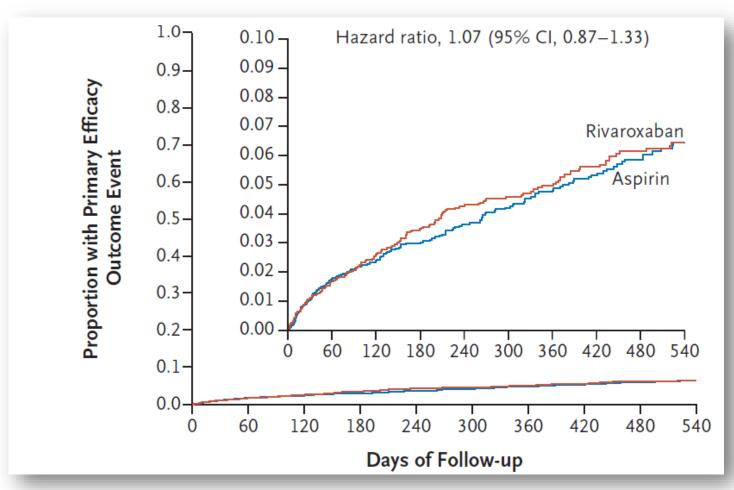
Cardiovascular disease: safety



Embolic stroke of unknown etiology

- 7213 patients with stroke from 459 centers
- Stroke that was presumed to be from cerebral embolism but without arterial stenosis, lacune, or an identified cardioembolic source
- Assigned (1:1) to receive oral rivaroxaban (15 mg), or to aspirin (100 mg) once a day
- Primary efficacy outcome was the first recurrence of ischemic or hemorrhagic stroke or systemic embolism (NAVIGATE ESUS trial)

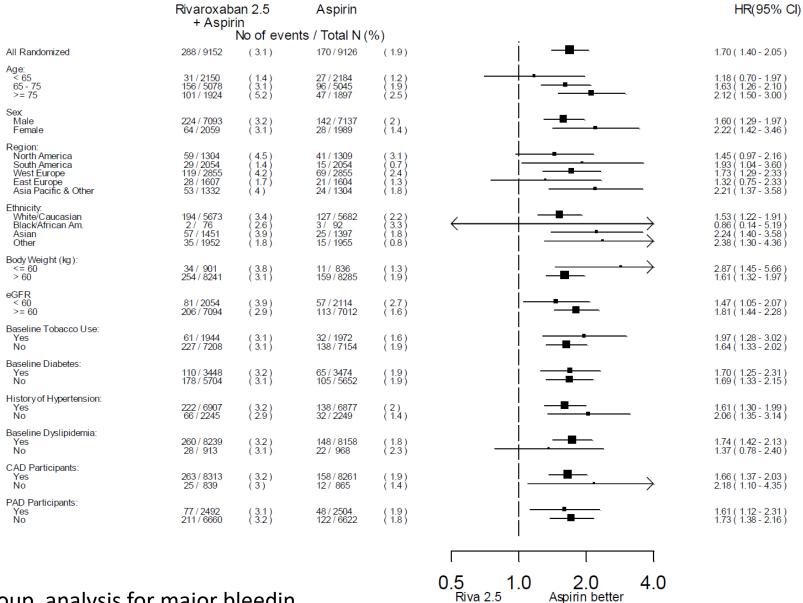
Embolic stroke of unknown etiology



Summary of low-dose rivaroxaban in arterial disease

Study	Patient, n	Intervention	NNT	NNH
Anand, 2018	PAD, 7 470	ASA vs ASA+R 2.5 mg bid	50	48
Hart, 2018	Embolic stroke, 7213	ASA vs R 15 mg oid	306	92
Connolly, 2018	CAD, 24 824	ASA vs ASA+R 2.5 mg bid	50	80
Eikelboom, 2017	PAD+CAD, 27 395	ASA vs ASA+R 2.5 mg bid	77	83

NNT: Primary composite endpoint; NNH; Major bleeding



+ Aspirin better

Conclusions

- Preliminary data suggest that DOAC may have a favorable risk/benefit profile in splanchnic and cerebral vein thromboses
- RCT support the use of rivaroxaban in patients with stable coronary or peripheral arterial disease
 - Bleeding risk should be considered
 - No comparison for efficacy/safety with DAPT
 - Surveillance?